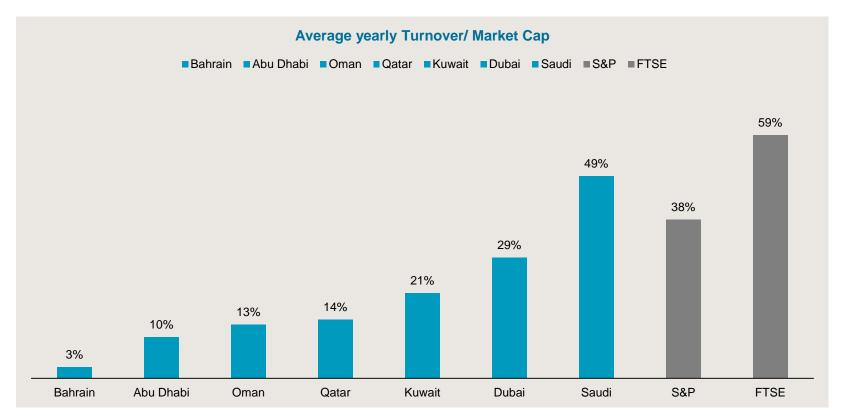


Low Liquidity in Bahrain Market



Bahrain Market has the lowest average yearly Turnover-to-Market cap compared to its peers a clear sign of low liquidity and further potential to improve compared to its peer markets.

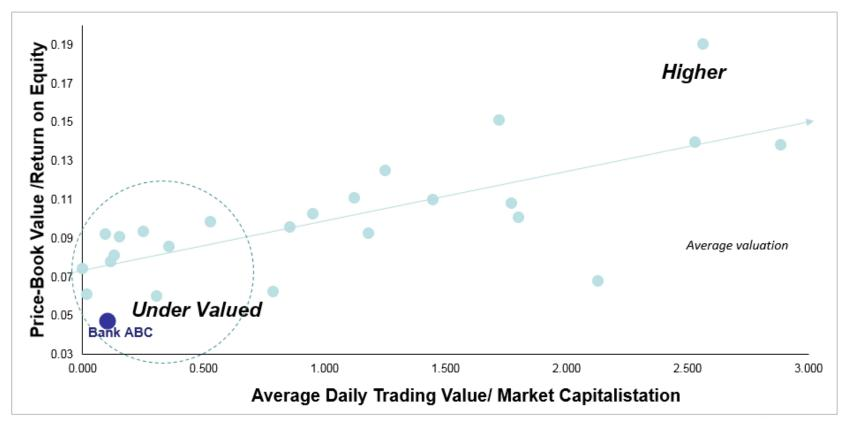


Source:- Bloomberg; Period FY 2017, SICO

Strong Correlation of Valuation & Value Traded Bank ABC



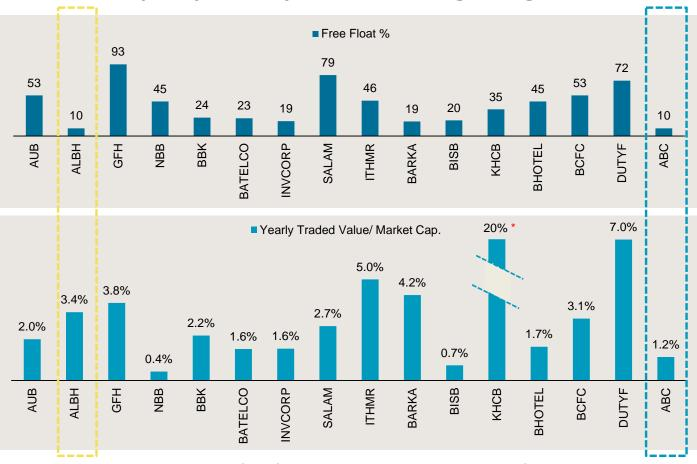
Liquid stocks tend to trade at higher valuation as transactions can be swiftly executed with minimal spreads (bid-ask) and preference of large institutional investors to invest in these names



ABC has Lower Free Float than Bahrain Peers



Major Bahraini companies have a free float of 45%, which is much higher than the c.10% free float of Bank ABC. However, companies such as ALBA also have low float and better liquidity aided by a market making arrangement.

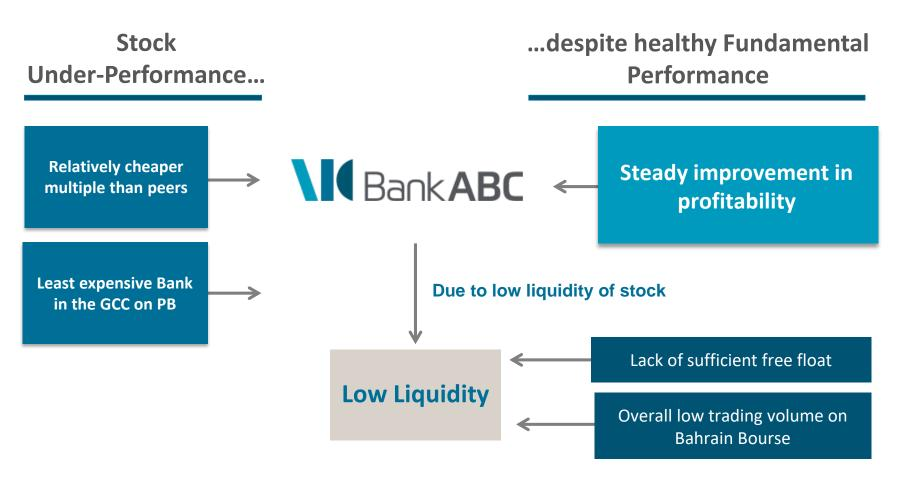


^{*} KHCB had a Yearly Traded Value to Market Cap of 20% for 2017, however removing a block trade of BHD 9.6mn in Sep 2017 would give 12.4%.

Bank ABC Shares – Low Current Valuation



Stock underperformance driven by market factors including lack of liquidity and trading volume.



Source: SICO, ABC

Detail Proposed Path Matrix



Action plan requires a combination of SICO and ABC activities, with degree of success being judged over the next 12 months

بنك استثماري SiCO Active market SICO Action making to infuse liquidity **Market Making** Investor awareness with Flash Note & Research Road shows **Bank ABC Action** Initiate active IR and PR team Bank ABC 6 Months Clarifying dividend policy